
Date: 18-01-2011

Dial Bevel Protractor: 51-525-360 Page 1 of 4



The Protractor is supplied with 3 stainless steel blades,

6, 8 and 12" long plus a right angle attachment

Range: 360 degrees Resolution: 5 minutes Accuracy: ± 5 minutes Protractor head includes: 1 x Blade locking screw 1 x Angle locking screw

Each protractor head is serialised

Packed Weight and Dimensions

Code	Description	Weight g	W mm	H mm	L mm
51-525-360	Dial Bevel Protractor	750	107	30	310

Test Information



Note: The Blade and Stock are not intended to be at the same height when set to the zero degree position on the dial.

Therefore the Protractor cannot be placed on a flat surface to check the zero position



A simple check to ensure the Protractor is reading correctly is to test it at 90 degrees on a surface plate against a Master Square as shown above

How to read angles:

Main Dial: 1 revolution of the dial hand = 10 degrees

Each degree has 12 divisions which = 5 minutes per division

The outer degree markings on the dial read anti-clockwise 0-9 and are black on a white

background

The inner degree markings on the dial read clockwise 0-9 and are black on a blue background

Window Scale: There are 4 x 90 degree segments each marked 0-90 in 10 degree intervals


2 segments have a white background and 2 have a blue background

Reading: When the window scale is white, read the white outer dial scale for degrees and minutes

When the window scale is blue, read the blue inner dial scale for degrees and minutes

Dial Bevel Protractor: 51-525-360 Page 2 of 4


Reading Examples:



Actual reading: 60° Calculated reading 120°



Blade position



Actual reading: 75° Calculated reading 105°



Blade position



Actual reading: 82° -25' Calculated reading 97° -35'




Blade position

Date: 18-01-2011

Dial Bevel Protractor: 51-525-360 Page 3 of 4

Reading Examples:



Actual reading: 80° Calculated reading 100°



Blade position



Actual reading: 23'-30' Calculated reading 156°-30'



Blade position


Date: 18-01-2011

Dial Bevel Protractor: 51-525-360 Page 4 of 4


Reading Examples:



Actual reading: 50° Calculated reading 130°



Blade position



Actual reading: 30° Calculated reading 150°



Blade position